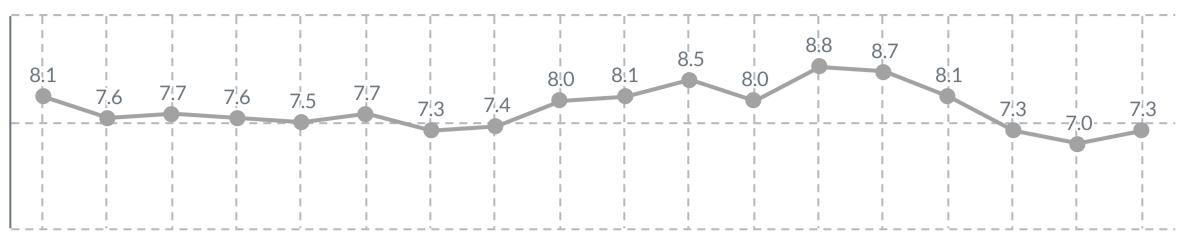
GLOBAL VIOLENT DEATHS IN 2021



Global Violent Deaths: Rates per 100,000 population, 2004–21

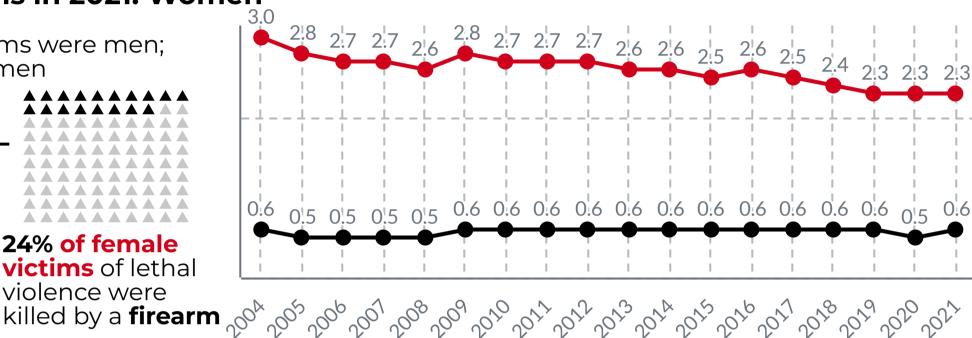


7.3 violent deaths per 100,000 in 2021 is the first increase in violent death rates registered since 2016

PEOPLE DIED VIOLENTLY IN 2021

Global Violent Deaths in 2021: Women

84% (488,000) of victims were men; **16% (92,000)** were women 24% of female victims of lethal violence were



2.3 female violent deaths per 100,000 in 2021 is the first increase in violent death rates for women registered since 2016

- Global female violent death rate (per 100,000 women)
- Global rate of women killed by firearm (per 100,000 women)

Global Violent Deaths in 2021: Firearms




America

(81%)

45% (260,000) of violent deaths in 2021 were committed by firearm**

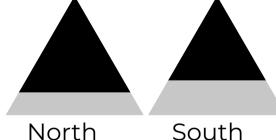
**Not including suicides



Of these, 91% (236,000) of victims were men; **8% (22,000)** were women

Regions*** with the highest proportion of firearms-related deaths

(Percentage of violent deaths inflicted by firearms)



South America **(71%)**

The Caribbean

(62%)

Western Asia (49%)

Western Africa (46%)

Northern Africa

(41%)

Middle **Africa** (38%)

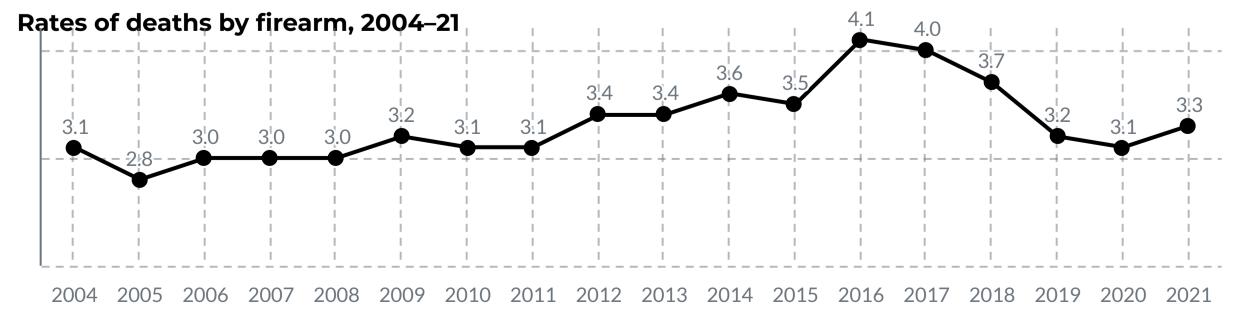
Southeastern Asia (36%)

Southern Asia (32%)

(68%) *** The database refers to UN Statistics Division (UNSD)-designated subregions.

Central

America



The rate of firearm killings in 2021 was **3.3 per** 100,000 population which is the first increase registered since 2016

* Updated in December 2023

